

#### The ECOWILL project

**Ecodriving – Widespread Implementation for Learner Drivers and Licensed Drivers** 





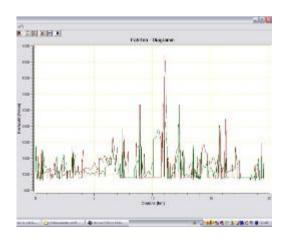
#### Facts & Basics

- Project duration: May 2010 April 2013
- Follow-up of the European projects
  - ECO-DRIVING EUROPE (2001-2004)
  - Ecodriven (2006-2008)
- Coordinator: Austrian Energy Agency (AEA)
- Funded by the Intelligent Energy Europe programme of the European Union



### What is Ecodriving?

- Also known as 'modern driving' or 'smarter driving'
- Safe and smart style of driving
- More energy-efficient vehicle procurement
- Technology based, supports modern engine technology
- Narrowing the gap between real world and test cycle results










# Positive Effects of Ecodriving

- Average decrease in fuel consumption and CO<sub>2</sub> emissions by 5-15%
- Reduced noise (due to lower revs)
- Positive effects on traffic safety: up to 40% fewer accidents
- Lower maintenance costs (e.g. brakes, tyres)
- Increase in comfort (less shifting gears, less braking, less stress)
- Contributes to EU
   CO<sub>2</sub> emission targets



# **Ecodriving Education**

- Full day / half day or one hour
- Theoretical and practical part
- Comparisons of fuel consumption before / after training
- Certificates
- Virtual trainings on simulators









# **Ecodriving Campaigns**







- Brochures
- Competitions
- Events
- Media





#### The 'Golden Rules' of Ecodriving







- Anticipate traffic flow (try to avoid braking)
- Maintain a steady speed at low RPM
- > Shift up early (at low revs)
  - cars at approx. 2,000 rpm
  - you may skip gears
- Check tyre pressures frequently
- Consider any extra energy required costs fuel and money
  - Use air conditioning and electrical equipment wisely

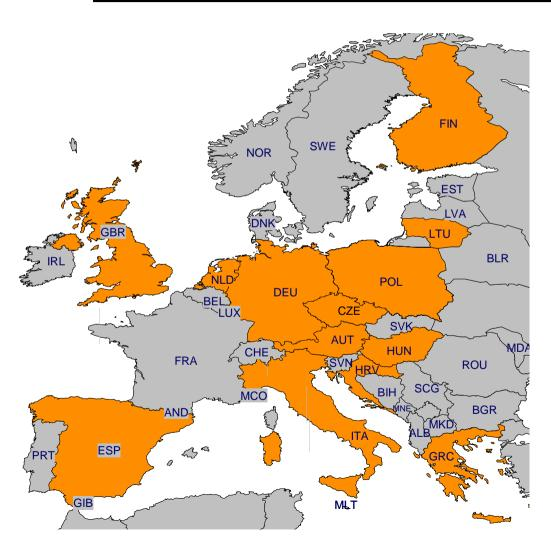


#### The 'Silver Rules' of Ecodriving

- > Fuel-saving starts with choosing a low-emission car
- Avoid short car trips and consider alternative means of transport
- Drive-off immediately after starting the engine; do not warm up the engine by idling
- Switch-off the engine at longer stops
- Close windows when driving at higher speeds
- Use low friction oils and low energy tyres (EU labeling)
- > Check your car regularly and have it serviced
- Make use of fuel saving in-car devices (revolution counter, on-board computer, cruise control)



#### **ECOWILL: Activities in 13 Countries**



#### Activities take place both in:

- Countries where an advanced ecodriving system has already been established
- Countries with poor or no ecodriving experience.



### 15 Project Partners

AT Austrian Energy Agency

**UK** Energy Saving Trust

FI Motiva Oy

NL VVCR Europe

**EL CRES** 

PL KAPE

CZ SEVEn

HU Geonardo Ltd.

LT COWI Lietuva

HR EIHP

IT Consorzio TRAIN

**ES RACC Foundation** 

DE DVR

European Driving School Association (EFA)

Federation Internationale de l'Automobile (FIA)



### **Advisory Board**

Assisting and consulting the project consortium

- NL Agency
- Ford of Europe
- CIECA International Commission for Driver Testing Authorities
- ACEA European Automobile Manufacturers' Association
- LeasePlan Corporation
- Quality Alliance Eco-Drive (Switzerland)
- National Association of Swedish Driving Schools



### **Background**

- There are big differences in the EU as to how ecodriving is incorporated into the driving school curricula and the driver tests
- In some countries ecodriving is already part of the driver test and thus of driving lessons
- The way in which ecodriving is being educated and examined, however, differs a lot
- In some EU countries no attention is paid at all to ecodriving in both driving lessons and the driver tests
- The existing educational institutions (driving schools + advanced driver trainings) rarely offer trainings for licensed drivers



### Target Groups

- Learner and novice drivers
- Licensed drivers
- Driving schools and driving instructors
- Driving test authorities
- Policy makers
- Automobile clubs
- Fleet operators
- Other potential multipliers and stakeholders



### Main Objectives

- Integration of ecodriving in driving school curricula and driving tests
- Establishment of minimum standards for contents and set up of ecodriving trainings and train-the-trainer seminars
- Establishment of an ecodriving infrastructure which will keep the approach alive after the end of the project
- Use of the existing education infrastructure (driving schools + advanced driver trainings) for short-duration ecodriving trainings designed for licensed drivers



#### Main Steps

- Investigation into the current status of ecodriving
- Standardised interviews with stakeholders
- Implementation of minimum standards for ecodriving trainings and trainer education
- Education of driving instructors and establishment of ecodriving infrastructure started
- Ecodriving campaigns directed at licensed drivers
- Monitoring of the effectiveness of ecodriving trainings



#### **Achieved Results**

- Qualitative interviews with 257 stakeholders and multipliers
- Overview on the status of Ecodriving in all partner countries
- Identification of potential benefits and obstacles for relevant target groups
- Compilation of updated Ecodriving tips, taking into account most recent engine developments
- Application of quality standards for ecodriving trainings and train the trainer seminars
- Conduction of train-the-trainer seminars directed at driving instructors in all participating countries



#### **Expected Results**

- Harmonisation of Ecodriving in driving school curricula and driving tests
- Training of at least 500 driving instructors
- Educating >1,000,000 learner and novice drivers according to ECOWILL standards
- Involvement of 1,500,000 licensed drivers
- Conducting at least 10,500 ecodriving trainings for licensed drivers
- 5-10% less fuel consumption of participants of ecodriving courses



# Don't forget

The only way to really drive eco-friendly is without a car!





#### **Contact**



Reinhard Jellinek (Project Coordinator)
Austrian Energy Agency
Mariahilfer Straße 136
1150 Vienna, Austria

Tel. ++43 / 586 15 24-138 reinhard.jellinek@energyagency.at

www.ecodrive.org